

Our world-class highbay range includes models with drivers from Mean Well and Samsung — both key players in the LED driver market that boasts of exceptional energy-saving features.

With up to a staggering 180++ lumen-per-watt rating and drivers that provide a lifespan of up to 50,000 hours, V-TAC's new generation of LED highbays are the strongest and most efficient LED high bays available in the market today. Available in 100W to 500W.

### APPLICATION

Recommended for lighting in warehouses, factories, gymnasiums, or any large open area with high ceiling







### KEY FEATURES

- Professional upgraded drivers from Mean Well and Samsung
- Strong and durable diecast aluminum body
- IP65 rating
- SMD LED
- Compatible with Daylight Sensors
- Up to 30,000-hr lifespan
- Available reflectors for a customized beam angle: aluminum & PC transparent







## REFLECTOR HIGHBAYS MEAN WELL Driver

Powerful performance with ultra-efficient energy management. With a staggering high-lumen rating of 180 lm/w matched with the highly acclaimed Mean Well driver and IP65 Aluminum body, this range of highbays with LEDs provided by Samsung is the optimal choice for heavy-duty industrial lighting in warehouses, factories, and workshops. Perfectly compatible with daylight sensors, Aluminum and PC reflectors are also available for maximum directional customizability.

- PF: >0.9
- CRI:>80

58

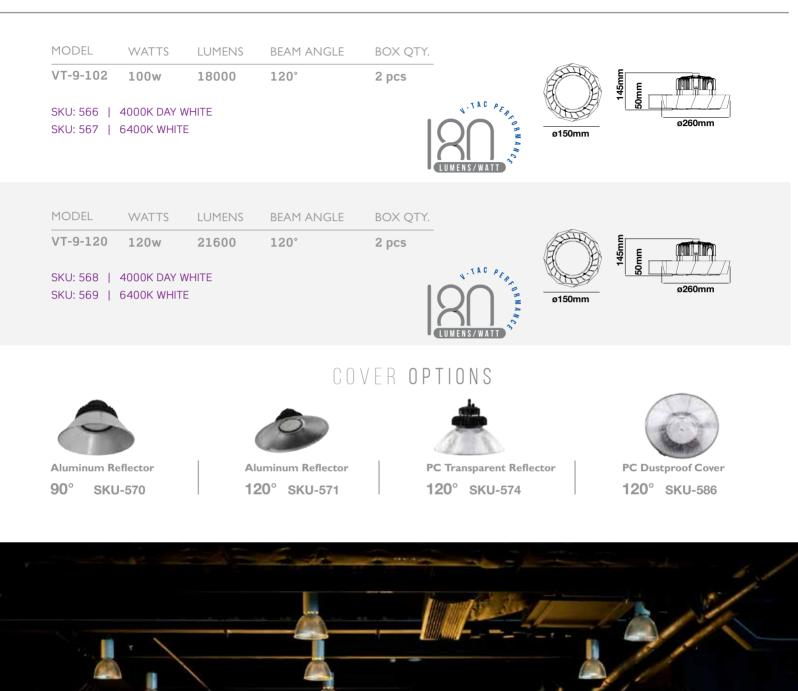
• Die cast Aluminum

- SMD LED Type
- 30,000 hrs Lifespan
- AC:220-240V,50Hz









59







Optional DAYLIGHT SENSOR SKU - 1369



60

# UFO HIGHBAYS MEAN WELL Driver

·

REEL

(mmpl)

This advanced LED highbays from V-TAC's PRO series are ready to impress with its high-lumen rating of 120 lm/w and LED chip from Samsung. This range is equipped with drivers from Mean Well -- a key player in the LED driver industry for a strong and efficient performance.

•	Available i 50,000 hrs	in 100 - 500 5 Lifespan	watts •	AC:95-265V,50/6 Die cast Alumin		On/Off cycle: >25000 Instant start: 0-100% in <1s	<ul> <li>PF: &gt;0.9</li> <li>CRI:&gt;80</li> </ul>
	MODEL VT-9-106 SKU:585   4	WATTS <b>100w</b> 4000K DAY W	LUMENS 12000 HITE	BEAM ANGLE 120° DADIMIN		12 Lumen/W	Wugp B Ø260mm
		WATTS <b>100w</b> 4000K DAY W 6400K WHITE		BEAM ANGLE 90°	BOX QTY. 4 pcs	12 Lumen/W	2280mm

### LED HIGHBAYS

WARRANT





	WATTS <b>150w</b> 4000K DAY W 6400K WHITE		BEAM ANGLE 90°	BOX QTY. <b>2 pcs</b>	12© Lumen/W	ø340mm
	WATTS <b>100w</b> 4000K DAY W 6400K WHITE		BEAM ANGLE 120°	BOX QTY. <b>4 pcs</b>	12 Lumen/W	ø280mm
	WATTS <b>150w</b> 4000K DAY W 6400K WHITE		BEAM ANGLE 120°	BOX QTY. <b>2 pcs</b>	12© Lumen/W	ø340mm
MODEL VT-9-200N SKU: 58111	WATTS 200w   6400K WH	LUMENS 28000 IITE	BEAM ANGLE 120°	BOX QTY. 1 pcs	NEW 14@ Lumen/W	\$760 \$760
MODEL VT-9-200 SKU: 580   SKU: 581	WATTS 200w 4000K DAY W 6400K WHIT		BEAM ANGLE 120°	BOX QTY. 1 pcs	12 Lumen/W	187mm
MODEL VT-9-500 SKU: 509	WATTS <b>500w</b> 4000K DAY W	LUMENS 60000 /HITE	BEAM ANGLE 120°	BOX QTY. 1 pcs	12 Lumen/W	e380mm



IP65 RATING

USING **SAMSUNG** POWER SUPPLY

Optional DAYLIGHT SENSOR SKU - 1369





## REFLECTOR HIGHBAYS SAMSUNG Power Supply

A new strong addition to V-TAC's PRO series are these LED highbays with Samsung drivers. With our latest inbranding program with Samsung, these highbays boasts of efficiency in every lumen with Samsung's cutting-edge drivers. With strong, IP65-rated diecast aluminum enclosing and unparalleled lighting performance, these LED highbays are sure to take the industrial lighting market by storm.

• 120 lm/w

62

- 30,000 hrs Lifespan
- AC:220-240V,50Hz

- PF: >0.9
- CRI:>80
- Die cast Aluminum



**Aluminum Reflector 90**° **SKU-570** 

**Aluminum Reflector** 120° SKU-571

**PC Transparent Reflector** 120° SKU-574



120° SKU-586





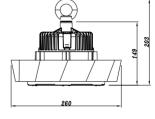
MO	DEL	WATTS	LUMENS	BEAM ANGLE	BOX QTY.		~		
VT-9	9-105	100w	12000	90°	1 pcs			45mm	
		4000K DAY \				120	the second	50n 1	ø260mm
SKU:	:584	6400K WHITE	Ξ				ø150mm		9200mm

MODEL	WATTS	LUMENS	BEAM ANGLE	BOX QTY.			
VT-9-103	100w	12000	120°	1 pcs			
	4000K DAY V 6400K WHIT				<b>12</b>	ø150mm	۲ <u>و</u> <u>ø</u> 260mm

MODEL WATTS LUMENS BEAM ANGLE BOX QTY. VT-9113 100w 16000 120° 1 pcs SKU: 20024 | 4000K DAY WHITE SKU: 20025 | 6400K WHITE



N-TAC PE



145mm 0mm

ø150mm

SKU: 575 | 4000K DAY WHITE SKU: 576 | 6400K WHITE

100w 18000

**INNOVATIVE LED LIGHTING** 

MODEL WATTS VT-9-108

LUMENS **BEAM ANGLE** 

120°

R

BOX QTY.

1 pcs

=7 provided by SAMSUNG

ø260mm



# UFO HIGHBAYS

This new range of IP44-LED high bays from V-TAC's PRO series delivers strong lighting for spacious areas that require intense lighting from high ceilings like manufacturing facilities and construction/development areas. Equipped with the advanced, Samsung LED Chip, it has exceptional performance without flickers and warm-up periods.

• SMD LED Type

64

- 30,000 hrs Lifespan
- AC:220-240V,50Hz

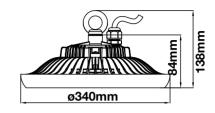
- PF: >0.9
- CRI:>80
- Die cast Aluminum







MODEL	WATTS	LUMENS	BEAM ANGLE
VT-9-98	100w	8000	90°
SKU: 556	4000K DAY W	/HITE	
SKU: 557	6400K WHITE	Ē	



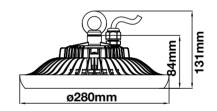
MODEL	WATTS	LUMENS	BEAM ANGLE	BOX QTY.
VT-9-148	150w	12000	90°	2 pcs
· · · · · · · · · · · · · · · · · · ·	4000K DAY W 6400K WHITE			

BOX QTY.

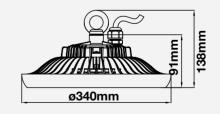
4 pcs

at units	138mm
ø340mm	_

MODEL	WATTS	LUMENS	BEAM ANGLE	BOX QTY.
VT-9-99	100w	8000	120°	4 pcs
SKU: 554	4000K DAY \	WHITE		
SKU: 555	6400K WHIT	E		



MODEL	WATTS	LUMENS	BEAM ANGLE	BOX QTY.
VT-9-149	150w	12000	120°	2 pcs
	4000K DAY V 6400K WHITE			









# LED LINEAR LOW BAY

V-TAC's new series of LED Low Bay fixtures allow parallel lighting on supermarket aisles, workshops, warehouses, and factories which is proven to be approximately 50% more efficient than a perpendicular lighting layout and also decreases eye strain. Available in 100w to 200w, our low bay series offers strong and ample light with promising 120 lumen-per-watt options and impressive energy-saving features compared to its traditional counterparts.

- AC:220-240v,50HZ
- On/off: >20,000 times
- IP54 rating
- Lifespan 30,000 hrs
- Aluminium body

- Heat and Shock Resistant.
- Low-maintenance
- Upgraded with premium-quality Samsung LEDs
- Ideal for workshops, supermarkets, warehouses, etc.
- High-lumen (120 lm/w) options available





Model	WATTS	LUMENS	beam angle	PF	CRI	LED	BODY	BOX QTY.
VT-9-112	100w	12000	120°	>0.9	>80	SMD	Aluminum	6 pcs
SKU: 891   SKU: 892	4000K DAY \ 6000K WHIT		73.5mm			530mm	1	12@
		-	73.5					
MODEL	WATTS	LUMENS	BEAM ANGLE	PF	CRI	LED	BODY	BOX QTY.
VT-9-152	150w	18000	120°	>0.9	>80	SMD	Aluminum	6 pcs
SKU: 893	4000K DAY \	NHITE	c			790mm		12:
SKU: 894	6000K WHIT		73.5mm					Lumen/W
							4	
MODEL	WATTS	LUMENS	BEAM ANGLE	PF	CRI	LED	BODY	BOX QTY.
VT-9-202	200w	24000	120°	>0.9	>80	SMD	Aluminum	6 pcs
								120
	4000K DAY \ 6000K WHITE		73.5mm		1	045mm		Lumen/W
								41



# LED CANOPY LIGHTING

A specialized addition to V-TAC's current roster of innovative LED lighting solutions, the new LED canopy light with Samsung LED is precisely designed for petrol stations. It has a slim design that is suitable for recessed or surface-mounted installation. This canopy is aluminum-made, having a tough exterior made to withstand extreme temperature or UV conditions.

- Specially designed for gas stations
- Suitable for recessed or surface mounted installation
- Super slim design and nice looking, easier to install
- Instant start, no noise, no fl ickering.

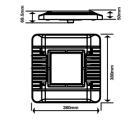
68


- Heat and Shock Resistant.
- Reduce maintenance costs up to 90%, almost free of maintenance.
- Suit for both indoor and outdoor use.





MODEL	WATTS	LUMENS	BEAM ANGLE	BOX QTY.
VT-9-155	150w	18000	110°	2 pcs
SKU: 572	4000K DAY \	WHITE		
SKU: 573	6400K WHIT			





www.v-tac.eu | www.vtacexports.com